# **Eurobank Global** Markets Research

DAILY OVERVIEW OF GLOBAL MARKETS & THE SEE REGION Thursday, May 14, 2015

Eurobank

# HIGHLIGHTS

#### WORLD ECONOMIC & MARKET DEVELOPMENTS

GLOBAL MARKETS: US retail sales for April came in weaker than expected, adding to market worries over whether the domestic economy is poised to rebound strongly from the Q1 GDP soft patch. Against this background, the majority of European equity markets opened lower on Thursday while the USD came under renewed pressure. Elsewhere, German government bonds and US Treasuries weakened mainly due to technical factors while macroeconomic fundamentals were shrugged off.

GREECE: Greece's stats agency (EL.STAT.) released y-day its flash GDP estimate for the first quarter of this year. The data revealed that real output contracted by 0.2% on quarter-on-quarter seasonally adjusted (QoQ s.a.) basis, a bit better than our NOWcasting (mid-point) estimate of -0.5% that was published in early April./ In an attempt to speed up official discussions so as to secure a timely agreement with the institutions, the Greek government is reportedly expected to submit to parliament for approval in the coming sessions a bill incorporating the legislation required for the implementation of a number of measures), estimated to be worth up to c. €14bn in the period 2015-2016, aiming to boost budgetary revenue and improve VAT collection.

**CYPRUS:** In Q1-2015, Cyprus recorded the first positive growth rate on a quarterly and yearly basis since Q2-2011. GDP growth expanded by +1.6% qoq/+0.2% yoy in Q1-2015 up from -0.4% qoq/-1.8% yoy in Q4-2014.

#### SOUTH EASTERN EUROPE

BULGARIA: The domestic economy picked up pace in Q1-2015, growing at the strongest rate since Q2-2011. In more detail, GDP growth expanded by 0.9% qoq/+2.0% yoy over the first three months of the year, up from +0.4% qoq/+1.3% yoy in Q4-2015.

**ROMANIA:** According to the flash estimate, GDP expanded by +1.6% qoq/+4.3% yoy in Q1-2015 up from +1% qoq/+2.7% yoy in Q4-2014 largely exceeding consensus expectations (+0.6% qoq/+2.6% yoy).

#### **KEY UPCOMING DATA & EVENTS** THIS WEEK **GLOBAL**

#### US

- May 13: Retail sales (Apr)
- May 14: Initial jobless
  - claims (May 9)
- May 15
  - o Empire state manuf (May)
  - Industrial prod. (Apr) UoM cons sent (May)

### EUROZONE

• May 13: GDP (Q1, flash) GREECE

- May 11
  - Industrial prod (Mar)
- Eurogroup meeting
- May 12: IMF loan repayment (ca €760mn)
- May 15: GDP (Q1, A) **CYPRUS**
- May 12: HICP (Apr)
- May 13: GDP (Q1, p)

#### SEE

#### BULGARIA

- May 11: T-bonds auction
- May 8
  - Retail sales (Mar)
  - o Industrial production (Mar)

#### ROMANIA

- May 11
  - o 3.25% 2018 T-bonds auction
- Trade balance (Mar) • May 12
  - o CPI (Apr) o Industrial production (Mar)
- May 13: GDP (Q1, A)
- May 14: 4.75% 2019 Tbonds auction
- May 15: CAD (Mar)

#### SERBIA

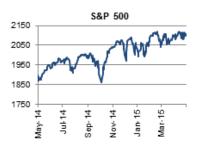
- May 11: MPC meeting
- May 12: HICP (Apr)
- May 14: 8% 2017 T-bonds auction

Source: Reuters, Bloomberg, Eurobank Global Markets Research

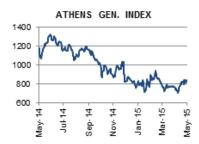
#### DISCLAIMER

This document has been issued by Eurobank Ergasias S.A. (Eurobank) and may not be reproduced in any manner. The information provided has been obtained from sources believed to be reliable but has not been verified by Eurobank and the opinions expressed are exclusively of their author. This information does not constitute an investment advice or any other advice or an offer to buy or sell or a solicitation to execute transactions on the financial instruments mentioned... The investments discussed may be unsuitable for investors, depending on their specific investment objectives, their needs, their investment experience and financial position. No representation or warranty (express or implied) is made as to the accuracy, completeness, correctness, timeliness or fairness of the information or opinions, all of which are subject to change without notice. No responsibility or liability, whatsoever or howsoever arising, is accepted in relation to the contents thereof by Eurobank or any of its directors, officers and employees

May 14, 2015



STOXX 600 450 400 350 300 Jul-14 4 4 4 4 ų Ë Mayŝ ş Mar-Va∨.



Source: Reuters, Bloomberg, Eurobank Research

CYPRUS: Indicators	2013	2014e	2015f
Real GDP growth %	-5.4	-2.8	0.4
HICP (pa, yoy %)	0.4	-1.4	0.7
Budget Balance/GDP	-4.9	-3.0	-3.0
Current Account/GDP	-1.9	-1.1	-0.8

Source: Reuters, Bloomberg, Eurobank Research, National Authorities

# OF GLOBAL MARKETS & THE SEE REGION

DAILY OVERVIEW



### Latest world economic & market developments GLOBAL MARKETS

US retail sales for April came in weaker than expected, adding to market worries over whether the domestic economy is poised to rebound strongly from the Q1 GDP soft patch. Against this background, the majority of European equity markets opened lower on Thursday while the USD came under renewed pressure with the DXY index hovering around 93.326 at the time of writing, within distance from a near four-month trough of 93.175 recorded earlier today. Favored by the USD's broad-based weakness, the EUR/USD extended its recent gains hitting a fresh multi-week peak of 1.1430 earlier today, moving above the 1.1400 level for the first time since early February. However, amid lingering concerns about the Greek issue, any further EUR/USD weakness in the coming sessions is likely to prove limited. Elsewhere, German government bonds and US Treasuries weakened with their corresponding yields hitting fresh multi-month highs mainly due to technical factors while macroeconomic fundamentals were shrugged off. Volatility in major government bond markets is likely to prevail in the sessions ahead while investors are awaiting more clear hints about the Fed's monetary policy deliberations and the outlook of the euro area.

#### GREECE

Greece's stats agency (EL.STAT.) released y-day its flash GDP estimate for the first quarter of this year. The data revealed that real output contracted by 0.2% on guarter-on-guarter seasonally adjusted (QoQ s.a.) basis, a bit better than our NOWcasting (mid-point) estimate of -0.5% that was published in early April. This translates into slightly positive year-on-year (YoY) growth of +0.3% and compares with a realization of -0.4% QoQ/+1.3% YoY in Q4 2014./ In an attempt to speed up official discussions so as to secure a timely agreement with the institutions, the Greek government is reportedly expected to submit to parliament for approval in the coming sessions a bill incorporating the legislation required for the implementation of a number of measures (mainly revenue-side), estimated to be worth up to c. €14bn in the period 2015-2016, aiming to boost budgetary revenue and improve VAT collection. / According to the most recent Bank of Greece data, the total amount of funding taken from the Eurosystem edged up in April for the eighth month in a row coming in at €112.84bn, the highest since December 2012 and up by €5.66bn compared to the level in the prior month. In more detail, refinancing through the ECB stood at €38.47bn while refinancing through the emergency liquidity assistance (ELA) mechanism came in at €74.37bn, €5.86bn higher relative to the level recorded in the prior month and up by €69.14bn compared to January, shortly before the ECB's s unexpected decision to lift waiver of minimum creditrating requirements for marketable instruments issued or guaranteed by the Hellenic Republic.

ppetropoulou@eurobank.gr

#### CYPRUS

In Q1-2015, Cyprus recorded the first positive growth rate on a quarterly and yearly basis since Q2-2011. GDP growth expanded by +1.6% qoq/+0.2% yoy in Q1-2015 up from -0.4% qoq/-1.8% yoy in Q4-2014 vs. -0.4/-3.2% yoy in Q1-2014. Even though the reading is marginally positive, it is still illustrative of the progress Cyprus has made within the programme period. After spending two years in the programme, Cyprus is showing tangible signs of turnaround. The economic environment has stabilized while the first signs of green shoots have become more visible. Sentiment has been on an improving trend recovering towards pre-Lehman era levels (April 2015 ESI: 107.3). In addition, capital controls have been fully lifted as a result of the confidence coming back to the financial sector. Moreover, the fiscal and external accounts adjustment is impressive by any standards of comparison. More importantly, the progress is acknowledged by rating agencies while the compression of yield spreads has led to a gradual restoration of access to the financial markets.


May 14, 2015

ROMANIA: Indicators	2013	2014e	2015f
Real GDP growth %	3.5	2.9	2.7
CPI (pa, yoy %)	4.0	1.3	2.6
Budget Balance/GDP *	-2.5	-1.9	-2.0
Current Account/GDP	-1.1	-1.2	-0.5
EUR/RON (eop)	4.46	4.40	
	2014	current	2015f
Policy Rate (eon)	2 75	2 00	2 00

\* on a cash basis

Source: Reuters, Bloomberg, Eurobank Research, National Authorities

SERBIA: Indicators	2013	2014e	2015f					
Real GDP growth %	2.6	-1.8	-0.5					
CPI (pa, yoy %)	7.9	2.1	3.5					
Budget Balance/GDP	-5.6	-7.5	-5.9					
Current Account/GDP	-6.1	-6.0	-4.7					
EUR/RSD (eop)	114.60	120.96	125.00					
	2014	current	2015f					
Policy Rate (eop)	8.00	6.50	6.00					
Source: Reuters, Bloomberg, Eurobank Research,								





	Credit F	Ratings	
L-T ccy	Moody's	S&P	Fitch
SERBIA	B1	BB-	B+
ROMANIA	Ваа3	BBB-	BBB-
BULGARIA	Baa2	BB+	BBB-
CYPRUS	В3	B+	В-

Source: IMF, EC, Reuters, Bloomberg, National Authorities, Eurobank Research

## Latest world economic & market developments in the CESEE region BULGARIA

The domestic economy picked up pace in Q1-2015, growing at the strongest rate since Q2-2011. In more detail, GDP growth expanded by 0.9% goq/+2.0% yoy over the first three months of the year, up from +0.4% gog/+1.3% yoy in Q4-2015. The detailed national accounts data will be published at a later stage and will most likely include significant revisions and reallocations within the individual growth drivers' components. From a qualitative point of view, final consumption appeared weak -0.6% qoq/+0.6% yoy slowing down from +0.3% qoq/+3.3% yoy in Q1-2014. The latter is explained to some extent by the high base of Q1-2014 but also from the negative contribution of public consumption as fiscal consolidation started taking hold. The performance of investments was mediocre for yet another quarter, as gross fixed capital formation grew by +0.4% qoq/+2.6% yoy in Q1-2015 down from +1.1% qoq/+4.8% yoy in Q1-2014. Net exports appeared to have made a strong positive contribution. The latter reflects the improvement of the external environment stemming from the better than anticipated Euroarea growth performance but also the terms of trade gains versus non-Euroarea partners from the devaluation trend of the Euro to which Lev is pegged. Lower input costs also helped as energy prices were down on a yearly basis which implies huge gains because Bulgaria has the highest energy intensity in EU-28. Exports impressed accelerating by +1.2% qoq/+9.1% yoy in Q1-2015 up +8.3% qoq/+5.4% yoy in Q4-2015. Meanwhile, imports came inat +0.1% qoq/+4.9% yoy in Q1-2015 down from +4.6% qoq/+7.5% yoy in Q4-2014. All in all, Q1 2015 growth exceeded market expectations. Yet, the reading is closer to our full year growth forecast-currently at 1.8%-vindicating our expectations that growth would gain momentum in 2015 instead of slowing down. Notably, the rebound would have been much higher had it not been for the financial sector turbulence in the 2H-2014, which is expected to have a carryover effect in 2015 as well.

#### ROMANIA

DAILY OVERVIEW

OF GLOBAL MARKETS & THE SEE REGION

According to the flash estimate, GDP expanded by +1.6% gog/+4.3% yoy in Q1-2015 up from +1% qoq/+2.7% yoy in Q4-2014 largely exceeding consensus expectations (+0.6% qoq/+2.6% yoy). Although the breakdown of the data is not yet available, it would be fair to say that consumer spending has taken over as the leading growth driver vs. net exports. Sustained improvement in private spending appears to be supported by robust real wage growth, improved consumer sentiment and labor market tightening. The nominal wage growth in March (+7.2% YoY) was the highest in the last three years. Subtracting for inflation, real wage growth stood at 6.4% in March boosting consumer purchasing power. Gains in wages are broad-based in the private as well as public sector. In fact, public wages have been restored to their pre-2009 levels. The economic sentiment index (ESI) has been climbing in the recent months touching over a new post-Lehman period high at 103.0 in April from 102.2 in March. Meanwhile, total employment increased by 110k on yearly basis in February. The key question arising is whether investments have contributed to this extraordinary performance as well. Investments stood at 22% of GDP in 2014 vs. 24.1% in 2013 and a multi-year high at 33.4% in 2008. In our view, we believe investments ought to pick up in 2015 thanks to improved EU funds absorption, public investments spending, lax monetary and credit conditions and tax incentives provided by the reduction of social security contributions for employers plus the trimming of the special constructions tax. Overall, the extraordinary performance of Q1 prompts us to put our full year growth forecast of 2015-currently at 2.7%-under review for a positive upgrade.

Eurobank

May 14, 2015

DAILY OVERVIEW OF GLOBAL MARKETS & THE SEE REGION



#### **GLOBAL MARKETS**

Stock market	s			FOREX				Government E	onds			Commodities			
	Last	ΔD	ΔΥΤD		Last	ΔD	ΔΥΤD	(yields)	Last	∆Dbps	∆YTD bps		Last	ΔD	ΔΥΤΟ
S&P 500	2100.72	0.1%	2.0%	EUR/USD	1.1369	1.4%	-6.0%	UST - 10yr	2.27	2	10	GOLD	1217	1.9%	2.7%
Nikkei 225	19764.72	0.7%	13.3%	GBP/USD	1.5745	0.5%	1.1%	Bund-10yr	0.72	5	18	BRENT CRUDE	176	0.0%	0.2%
STOXX 600	395.46	-0.2%	15.4%	USD/JPY	119.12	0.6%	0.5%	JGB - 10yr	0.46	1	13	LMEX	2949	1.2%	1.2%

#### **CESEE MARKETS**

SERBIA				ROMANIA				BULGARIA				
Money Mark	et			Money Marke	et			Money Market				
BELIBOR	Last	∆Dbps	∆YTD bps	ROBOR	Last	∆Dbps	∆YTD bps	SOFIBOR	Last	∆Dbps	∆YTD bps	
T/N	516	6	-475	O/N	0.74	-33	17	LEONIA	0.02	0	0	
1-week	5.61	-2	-440	1-month	1.23	-7	32	1-month	0.16	0	-5	
-month	6.15	-1	-390	3-month	1.36	-2	-34	3-month	0.34	0	-10	
8-month	6.66	9	-319	6-month	1.56	-3	-45	6-month	0.67	0	-13	
5-month	7.14	3	-265	12-month	1.6	-2	-42	12-month	1.27	0	-23	
	4.			DO Lossil Don	da			BC Loss   Down	1.			
RS Local Bond	Last	ΔDbps	∆YTD bps	RO Local Bon	as Last	∆Dbps	ΔYTD bps	BG Local Bond (yields)	Last	∆Dbps	∆YTD bps	
Y RSD	8.25	0	-83	3Y RON	2.03	-1	-28	3Y BGN	0.52	1	-52	
SY RSD	9.17	0	-101	5Y RON	2.03	0	-28	5Y BGN	0.32	0	-52	
Y RSD	9.77	-4	-231	10Y RON	3.60	0	-6	10Y BGN	2.16	0	-59	
11130	5.77		231	101 11011	5.00	U	Ū	101 001	2.10	Ū	55	
S Eurobonds				RO Eurobond				BG Eurobonds				
	Last	∆Dbps	∆YTD bps		Last	∆Dbps	∆YTD bps		Last	∆Dbps	∆YTD bps	
JSD Nov-17	3.67	-1	-59	EUR Sep-20	1.55	-16	-18	EUR Jul-17	0.79	0	-37	
SD Nov-24	6.47	1	-12	USD Aug-23	3.70	-5	9	EUR Sep-24	2.50	5	-37	
DS				CDS				CDS				
	Last	∆Dbps	∆YTD bps		Last	∆Dbps	∆YTD bps		Last	ΔDbps	∆YTD bps	
5-year	233	0	-57	5-year	115	-2	-27	5-year	163	0	-28	
0-year	286	0	-70	10-year	161	-3	-25	10-year	213	-1	-27	
									-			
тоскя	1	40	41/70	STOCKS	1	40	41/70	STOCKS		40	41/70	
	Last	ΔD	∆YTD	0.57	Last	ΔD	ΔYTD	COEW	Last	ΔD	ΔΥΤΟ	
BELEX15	716.2	1.21%	7.37%	BET	7526.2	-0.41%	6.26%	SOFIX	484.8	-0.55%	-7.15%	
FOREX				FOREX				FOREX				
	Last	ΔD	ΔYTD		Last	ΔD	ΔYTD		Last	ΔD	ΔYTD	
UR/RSD	120.25	0.18%	0.92%	EUR/RON	4.4617	0.12%	0.49%	USD/BGN	1.7202	1.40%	-6.03%	
	BELEX15	5 Indox			BET	Index						
800	DELEAT	, muer		8000					SOFIX I	ndex		
			Α.	7500			-	650				
700							<u>~ (</u>	600				
		- May										
600	- And	- bry		7000	www.y	~~~~~~~~~~~~~~~~~~~~~~~~~~~~~~~~~~~~~~~		550	-			
600 500				7000 6500	Y	Y		17	~~	M.		
500				6500	Y	Ym		550 500	~~~	M	$\sim$	
500	- <u>+</u>	4 	13 <sup>-</sup>	6500	<u>τ</u> <u>τ</u>	15 - 14 -	15	500 450	~~	<b>~</b>		
500	ug-14 -	ov-14 -	eb-15 - array av-15 - array ar	6500	iep-14 -	lov-14 - lan-15 -	lar-15 -	500 450	-14	-14 -	r-15 - y-15 -	
500	Aug-14 -	Nov-14 -	Feb-15 - May-15	6500	Sep-14 -	Nov-14 - Jan-15 -	Mar-15 - May-15 - May-15	500	Sep-14 -	Nov-14 -	Mar-15 - May-15	
500			Feb-15 May-15	6500	0,	Nov-14 - Jan-15 - Jan-15	Mar-15	500 450	0)	_	Mar-15 - May-15	
500 400 71-AeW	Ent/		Feb-15 - May-15	6500	0,	-	Mar-15 - May-15 - May-15	500 4500 41-ht-ht-ht-ht-ht-ht-ht-ht-ht-ht-ht-ht-ht-	Sep-14	_	Mar-15	
500 400 +t Aew 126			Feb-15	6500 6000 71 key 4.55	0,	-	Mar-15 - May-15 - May-15 -	500 450	0)	_	Mar-15 May-15	
500 400 41-Aew			Feb-15	6500 41-14 41-17	0,	-	Mar-15 - May-15 - May-15 -	500 450 1.90 1.80 1.70	0)	_	Mar-15 May-15	
500 400 <sup>41-</sup> <sup>126</sup> 124			Feb-15	4.55 4.45	0,	-	Mar-15 - May-15 - May-15 -	500 450 1.90 1.80 1.60	0)	_	Mar-15 May-15	
500 400 126 124 122 120 118			Feb-15	6500 6000 71 key 4.55	0,	-	Mar-15 - May-16 -	500 450 1.90 1.80 1.70	0)	_	Mar-15 May-15	
500 400 126 124 122 120 118 116			May-15	4.55 4.45 4.35 4.25	EUR	-	they are	1.90 1.90 1.80 1.70 1.60 1.30	0)	_	Mar-15 - A	
500 400 126 124 122 120 118 116	EUR	RSD	hurrs	4.55 4.45 4.35 4.25	EUR	/RON	they are	1.90 1.80 1.50 1.80 1.50 1.40 1.20	USD/B	GN	<u></u>	
500 400 126 124 122 120 118 116		RSD	Feb-15 - Feb-15 - Mav-15 - Mav	4.55 4.45 4.35	0,	-	Feb-15 - Mar-15 - Mar-15 - May-15 - May	1.90 1.90 1.80 1.70 1.60 1.30	0)	GN	May-15 May-15 May-15 May-15	

Source: Reuters, Bloomberg, Eurobank Economic Analysis and Financial Markets Research Data updated as of 19.00 EET of previous session

#### Eurobank Global Markets Research

May 14, 2015

# DAILY OVERVIEW OF GLOBAL MARKETS & THE SEE REGION



#### **Contributors**

Paraskevi Petropoulou G10 Markets Analyst, Eurobank Ergasias +30 210 3718991 ppetropoulou@eurobank.gr

#### **Regional Contributors**

Vessela Boteva Expert, trading desk, Eurobank Bulgaria +359 (2) 8166 491 vboteva@postbank.bg

Ivan Radović Head, Brokerage, Eurobank ad Beograd +381 11 30 27 533 Ivan.Radovic@eurobank.rs Galatia Phoka

Research Economist, Eurobank Ergasias +30 210 3718922 gphoka@eurobank.gr

Zoran Korac FX dealer, Eurobank ad Beograd +381 11 206 5821 zoran.korac@eurobank.rs

Bogdan Radulescu, CFA Senior Trader, Bancpost +40 21 3656291 bogdan.radulescu@bancpost.ro Ioannis Gkionis (Special Contributor) Research Economist, Eurobank Ergasias +30 210 3337305 IGKIONIS@eurobank.gr

**Đorđe Lučić** Fixed Income Dealer, Eurobank a.d. Beograd +381 11 2065891 djordje.lucic@eurobank.rs

### **Eurobank Economic Analysis and Financial Markets Research**

Dr. Platon Monokroussos: Group Chief Economist pmonokrousos@eurobank.gr, + 30 210 37 18 903

#### **Research Team**

Anna Dimitriadou: Economic Analyst andimitriadou@eurobank.gr, + 30 210 37 18 793

> Ioannis Gkionis: Research Economist igkionis@eurobank.gr + 30 210 33 71 225

> **Stylianos Gogos:** Economic Analyst sgogos@eurobank.gr + 30 210 33 71 226

> **Olga Kosma:** Economic Analyst okosma@eurobank.gr + 30 210 33 71 227

Arkadia Konstantopoulou: Research Assistant arkonstantopoulou@eurobank.gr + 30 210 33 71 224

**Paraskevi Petropoulou:** G10 Markets Analyst ppetropoulou@eurobank.gr, + 30 210 37 18 991

**Galatia Phoka:** Research Economist gphoka@eurobank.gr, + 30 210 37 18 922 **Theodoros Stamatiou:** Senior Economist tstamatiou@eurobank.gr, + 30 210 3371228

#### **Global Markets Sales**

Nikos Laios: Head of Treasury Sales nlaios@eurobank.gr, + 30 210 37 18 910

Alexandra Papathanasiou: Head of Institutional Sales apapathanasiou@eurobank.gr, +30 210 37 18 996

John Seimenis: Head of Corporate Sales yseimenis@eurobank.gr, +30 210 37 18 909

Achilleas Stogioglou: Head of Private Banking Sales astogioglou@eurobank.gr, +30 210 37 18 904

**George Petrogiannis:** *Head of Shipping Sales gpetrogiannis*@*eurobank.gr,* +30 210 37 18 915

**Vassilis Gioulbaxiotis:** *Head Global Markets International vgioulbaxiotis@eurobank.gr, +30 210 3718995* 

Eurobank Ergasias S.A, 8 Othonos Str, 105 57 Athens, tel: +30 210 33 37 000, fax: +30 210 33 37 190, email: EurobankGlobalMarketsResearch@eurobank.gr

# Eurobank Economic Analysis and Financial Markets Research

More research editions available at http://www.eurobank.gr/research

- Daily Overview of Global markets & the SEE Region: Daily overview of key macro & market developments in Greece, regional economies & global markets
- Greece Macro Monitor: Periodic publication on the latest economic & market developments in Greece
- **Regional Economics & Market Strategy Monthly**: Monthly edition on economic & market developments in the region
- Global Economy & Markets Monthly: Monthly review of the international economy and financial markets

Subscribe electronically at http://www.eurobank.gr/research

